


Worklist: 1661

LAB CASE	<u>ITEM</u>	TASK ID	DESCRIPTION
C2017-0556	1	82011	AM 27 Blood THC Quant by LC
C2017-0557	1	82012	AM 27 Blood THC Quant by LC
C2017-0601	1	82013	AM 27 Blood THC Quant by LC
C2017-0608	1	82014	AM 27 Blood THC Quant by LC
M2017-1280	1	82015	AM 27 Blood THC Quant by LC
M2017-1308	2	82016	AM 27 Blood THC Quant by LC



	Quantitation of THC and Metabolites in Blood by LC-MS/MS									
	Extraction Date: 4-74-77 Analyst: Anne Nord									
	13									
PRE-ANAI Plate Lot#	LYTIC 0499/02 /-28-2018 # Custom - 0490364 Plate Exp. 9-21-2017 External QC Lot 61317, exp 6-13-17									
→ 1. E	Ensure all solutions are within expiration date.									
1	Mobile Phase A: 0.1% Formic Acid in LCMS Water  Mobile Phase B: 0.1% Formic Acid in LCMS Acetonitrile  LCMS Methanol  Blank/Negative Blood: Lot 321632-1  olumn: UCT Selectra DA 100 x 2.1 mm 3um  Check levels of mobile phases and needle wash and refill as necessary. Ensure waste is not full.									
√ 3. P	Purge Pump and Load appropriate Acq. Method, allow system to equilibrate for approx. 30 min.									
J 4. C	Create worklist. Data path name: 4-13-17 THC Quant									
ANALYTIC										
	Remove standards plate, blood, and samples from cold storage. Allow to reach room temperature.									
J 2.	Add 1000 µL blood to wells of analytical (standards) plate. Mix via aspirate and dispense. Place cover on Plat									
	Blank blood for locations containing standards/QCs and internal standards									
/	Sample blood for locations containing only internal standards									
3.	Place on shaking incubator at ambient temp., 900rpm for 15 minutes. Shaker ID 66759									
$\sqrt{}$ 4.	Pipette 500µL 0.1% formic acid to all wells of standards plate.									
	Place on shaking incubator at ambient temp., 900rpm for 15 minutes.									
	Transfer 800µL of blood+acid mixture to corresponding wells of SLE+ plate.									
7.	Apply positive pressure for approx. 10-15 seconds (or until no liquid remains on top of sorbent). Wait 5 min. (Load blood samples at 85-100 PSI- Selector to Right)									
<del></del>	Add 2.25mL MTBE and allow to flow under gravity for 5 minutes. (add in 3 increments of 750uL)									
	Apply positive pressure for approx. 15 seconds (10-15 PSI- Selector to left									
	Add 2.25mL Hexane and allow to flow under gravity for 5 minutes (add in 3 increments of 750uL)									
<del></del>	Apply positive pressure for approx. 15 seconds. (10-15 PSI Selector to the left)									
	Remove collection plate containing eluate.									
<u> </u>	Place collection plate on SPE Dry and evaporate to dryness at approx. 35°C. SPE Dry ID 66819									
	Reconstitute in 100 µL MeOH and heat seal plate with foil. Place in autosampler and run worklist.									
J 17.	Reconstitute in 100 \(\text{\text{\$\mu}}\) into ineat scar plate with form. I face in autosampler and run worklist.									
POST_A	NALYTIC									
	Open quantitation software and create a new quantitation batch.									
	Batch name: 41317 cann quant									
	Make any necessary integration changes. Limit curves based on validated linear ranges (3-50ng/mL).									
/	Were all appropriate standards used in the curve for each analyte? Y / N Are $r^2$ values $\geq 0.98$ for each analyte? Y / N									
	Did all QCs pass for each analyte? (Y)/ N Were QCs entered into QC charting? Y / N									
<u> </u>	Central File Packet to include: LIMS Worklist: Method Checklist Calibration and Control Reports									

**COMMENTS** 

Batch Data Path D:\2017 Data\4-13-17 THC Quant\QuantResults\41317 cann quant.batch.bin

Analysis Time4/15/2017 7:11 AMAnalyst NameISP ToxReport Time4/15/2017 7:13 AMReporter NameISP ToxLast Calib Update4/15/2017 7:11 AMBatch StateProcessed

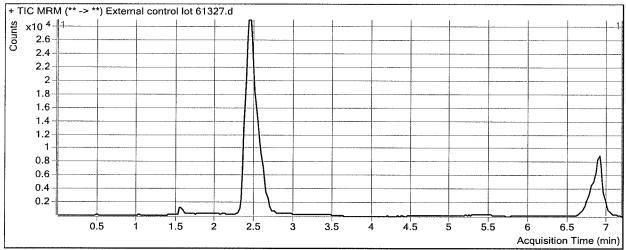
**Analysis Info** 

Acq Time2017-04-14 13:10Data FileExternal control lot 61327.dSample TypeSampleSample NameExternal control lot 61327Dilution1Acq MethodQuant THC 2017.m

Positionp2c2Sample Info

Inj Vol -1 Comment AM 27 cannabinoid confirmation 10 ng

### Sample Chromatogram



Results							
Compound	ISTD Compound	RT	Response	ISTD Resp	Resp Ratio	Final Conc	
THC-OH	THC-OH-d3	2.456	23141	202980	0.1140	12.5124	
THC-COOH	THC-COOH-d9	2.586	10352	59261	0.1747	9.2082	
THC	THC-d3	6.893	7695	74923	0 1027	10 2817	



Printed at: 7:14 AM on: 4/15/2017

Batch Data Path D:\2017 Data\4-13-17 THC Quant\QuantResults\41317 cann quant.batch.bin

 Analysis Time
 4/15/2017 7:11 AM
 Analyst Name
 ISP Tox

 Report Time
 4/15/2017 7:13 AM
 Reporter Name
 ISP Tox

 Last Calib Update
 4/15/2017 7:11 AM
 Batch State
 Processed

**Analysis Info** 

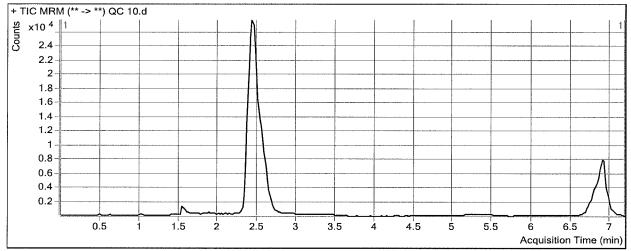
 Acq Time
 2017-04-14 12:58
 Data File
 QC 10.d

 Sample Type
 QC
 Sample Name
 QC 10

**Dilution** 1 **Acq Method** Quant THC 2017.m

Position P2-H1 Sample Info

Inj Vol -1 Comment AM 27 cannabinoid confirmation



Results						
Compound	ISTD Compound	RT	Response	ISTD Resp	Resp Ratio	Final Conc
THC-OH	THC-OH-d3	2.456	17831	197705	0.0902	9.8934
THC-COOH	THC-COOH-d9	2.606	9051	58205	0.1555	8.1708
THC	THC-d3	6.913	7198	67939	0.1059	10.6237



Batch Data Path D:\2017 Data\4-13-17 THC Quant\QuantResults\41317 cann quant.batch.bin

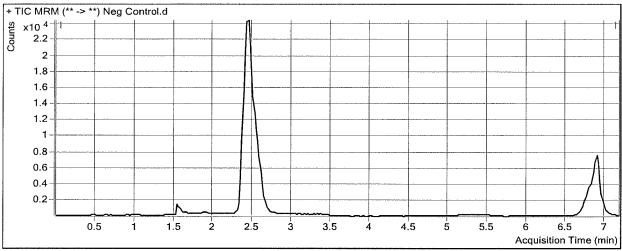
Analysis Time4/15/2017 7:11 AMAnalyst NameISP ToxReport Time4/15/2017 7:13 AMReporter NameISP ToxLast Calib Update4/15/2017 7:11 AMBatch StateProcessed

**Analysis Info** 

Acq Time2017-04-14 12:46Data FileNeg Control.dSample TypeSampleSample NameNeg ControlDilution1Acq MethodQuant THC 2017.m

Position P2-a2 Sample Info

Inj Vol -1 Comment AM 27 cannabinoid confirmation



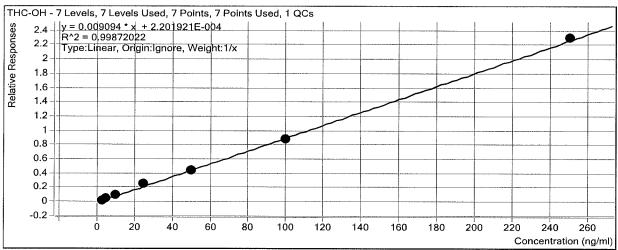


# ISP Forensics Calibration Curve Report

Batch Data Path D:\2017 Data\4-13-17 THC Quant\QuantResults\41317 cann quant.batch.bin

Last Calib Update 4/15/2017 7:11 AM Analyst Name ISP TOX

Target CompoundTHC-OHInternal StandardTHC-OH-d3



Sample	Level	Enabled	Exp Conc	Final Conc	Accuracy
Cal 1	1	$\square$	3	2.8	92.3
cal 2	2	$\square$	5	5.2	103.5
cal 3	3	$\square$	10	10.0	99.8
QC 10	3	$\square$	10	9.9	98.9
cal 4	4	$\square$	25	27.6	110.3
cal 5	5	$\square$	50	48.1	96.2
cal 6	6	$\square$	100	97.0	97.0
cal 7	7	☑	250	252.4	101.0

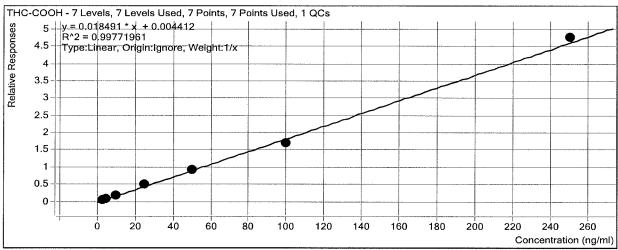


# ISP Forensics Calibration Curve Report

Batch Data Path D:\2017 Data\4-13-17 THC Quant\QuantResults\41317 cann quant.batch.bin

Last Calib Update 4/15/2017 7:11 AM Analyst Name ISP TOX

Target CompoundTHC-COOHInternal StandardTHC-COOH-d9



Sample	Level	Enabled	Exp Conc	Final Conc	Accuracy
Cal 1	1	☑	3	3.2	105.7
cal 2	2	$\square$	5	4.7	93.6
cal 3	3	$\square$	10	10.1	101.5
QC 10	3	$\square$	10	8.2	81.7
cal 4	4	$\square$	25	26.2	105.0
cal 5	5	$\square$	50	49.5	99.1
cal 6	6	$\square$	100	92.4	92.4
cal 7	7	☑	250	256.8	102.7



# ISP Forensics Calibration Curve Report

**Batch Data Path** 

D:\2017 Data\4-13-17 THC Quant\QuantResults\41317 cann quant.batch.bin

**Last Calib Update** 

4/15/2017 7:11 AM

**Analyst Name** 

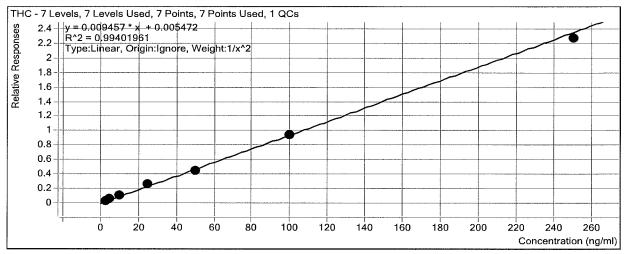
**ISP TOX** 

Target Compound

THC

Internal Standard

THC-d3



Sample	Level	Enabled	Exp Conc	Final Conc	Accuracy
Cal 1	1	$\square$	3	2.9	95.5
cal 2	2	$\square$	5	5.2	103.8
cal 3	3	$\square$	10	10.6	105.5
QC 10	3	Ø	10	10.6	106.2
cal 4	4	☑	25	27.3	109.1
cal 5	5	☑	50	45.9	91.7
cal 6	6	$\square$	100	98.4	98.4
cal 7	7	☑	250	239.6	95.9



Batch Data Path D:\2017 Data\4-13-17 THC Quant\QuantResults\41317 cann quant.batch.bin

 Analysis Time
 4/15/2017 7:11 AM
 Analyst Name
 ISP Tox

 Report Time
 4/15/2017 7:13 AM
 Reporter Name
 ISP Tox

 Last Calib Update
 4/15/2017 7:11 AM
 Batch State
 Processed

**Analysis Info** 

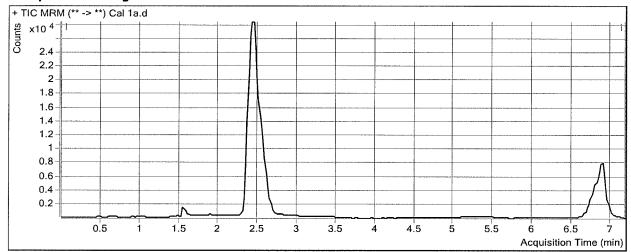
Doculto

Acq Time2017-04-14 11:23Data FileCal 1a.dSample TypeCalibrationSample NameCal 1

**Dilution** 1 **Acq Method** Quant THC 2017.m

Position P2-A1 Sample Info

Inj Vol -1 Comment AM 27 cannabinoid confirmation



Results						
Compound	ISTD Compound	RT	Response	ISTD Resp	Resp Ratio	<b>Final Conc</b>
THC-OH	THC-OH-d3	2.456	5534	217993	0.0254	2.7675
THC-COOH	THC-COOH-d9	2.606	4166	66072	0.0631	3.1717
THC	THC-d3	6.893	2570	78897	0.0326	2.8660



Batch Data Path D:\2017 Data\4-13-17 THC Quant\QuantResults\41317 cann quant.batch.bin

Analysis Time4/15/2017 7:11 AMAnalyst NameISP ToxReport Time4/15/2017 7:13 AMReporter NameISP ToxLast Calib Update4/15/2017 7:11 AMBatch StateProcessed

**Analysis Info** 

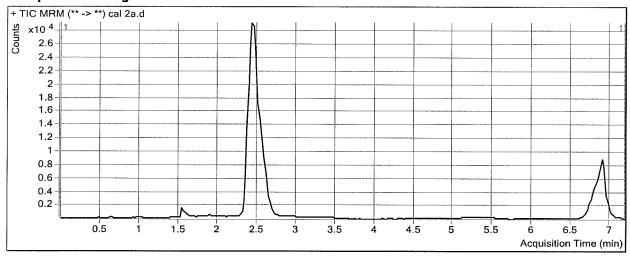
Acq Time2017-04-14 11:35Data Filecal 2a.dSample TypeCalibrationSample Namecal 2

**Dilution** 1 **Acq Method** Quant THC 2017.m

**Position** P2-B1 **Sample Info** 

Inj Vol -1 Comment AM 27 cannabinoid confirmation

### **Sample Chromatogram**



Results						
Compound	ISTD Compound	RT	Response	ISTD Resp	Resp Ratio	Final Conc
THC-OH	THC-OH-d3	2.456	10160	214965	0.0473	5.1729
THC-COOH	THC-COOH-d9	2.586	5863	64481	0.0909	4.6791
THC	THC-d3	6.893	4329	79316	0.0546	5.1923

A

Printed at: 7:14 AM on: 4/15/2017

Batch Data Path D:\2017 Data\4-13-17 THC Quant\QuantResults\41317 cann quant.batch.bin

Analysis Time4/15/2017 7:11 AMAnalyst NameISP ToxReport Time4/15/2017 7:13 AMReporter NameISP ToxLast Calib Update4/15/2017 7:11 AMBatch StateProcessed

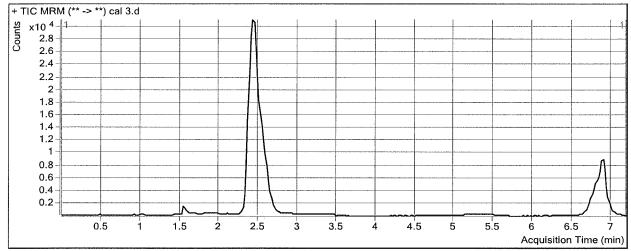
**Analysis Info** 

Acq Time2017-04-14 11:11Data Filecal 3.dSample TypeCalibrationSample Namecal 3

**Dilution** 1 **Acq Method** Quant THC 2017.m

Position P2-C1 Sample Info

Inj Vol -1 Comment AM 27 cannabinoid confirmation



Resu	lts
------	-----

Compound	ISTD Compound	RT	Response	ISTD Resp	Resp Ratio	Final Conc
THC-OH	THC-OH-d3	2.456	20159	221537	0.0910	9.9820
THC-COOH	THC-COOH-d9	2.586	12713	66189	0.1921	10.1484
THC	THC-d3	6.893	8218	78064	0.1053	10.5530



Batch Data Path D:\2017 Data\4-13-17 THC Quant\QuantResults\41317 cann quant.batch.bin

Analysis Time4/15/2017 7:11 AMAnalyst NameISP ToxReport Time4/15/2017 7:13 AMReporter NameISP ToxLast Calib Update4/15/2017 7:11 AMBatch StateProcessed

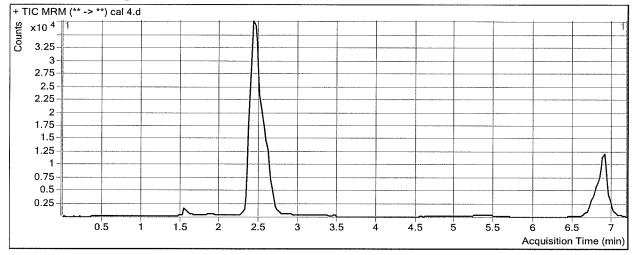
**Analysis Info** 

Acq Time2017-04-14 11:47Data Filecal 4.dSample TypeCalibrationSample Namecal 4

**Dilution** 1 **Acq Method** Quant THC 2017.m

Position P2-D1 Sample Info

Inj Vol -1 Comment AM 27 cannabinoid confirmation



Results						
Compound	ISTD Compound	RT	Response	ISTD Resp	Resp Ratio	Final Conc
THC-OH	THC-OH-d3	2.456	59046	235190	0.2511	27.5831
THC-COOH	THC-COOH-d9	2.606	34885	71225	0.4898	26,2493
THC	THC-d3	6.893	21885	83062	0.2635	27.2812



Batch Data Path D:\2017 Data\4-13-17 THC Quant\QuantResults\41317 cann quant.batch.bin

Analysis Time4/15/2017 7:11 AMAnalyst NameISP ToxReport Time4/15/2017 7:13 AMReporter NameISP ToxLast Calib Update4/15/2017 7:11 AMBatch StateProcessed

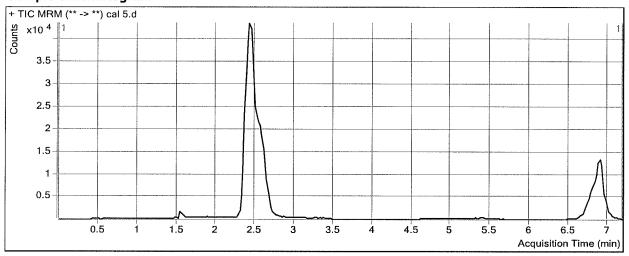
**Analysis Info** 

Acq Time2017-04-14 11:59Data Filecal 5.dSample TypeCalibrationSample Namecal 5

**Dilution** 1 **Acq Method** Quant THC 2017.m

Position P2-E1 Sample Info

Inj Vol -1 Comment AM 27 cannabinoid confirmation



Results						
Compound	ISTD Compound	RT	Response	ISTD Resp	Resp Ratio	Final Conc
THC-OH	THC-OH-d3	2.456	100316	229208	0.4377	48.1034
THC-COOH	THC-COOH-d9	2.586	60524	65770	0.9202	49.5288
THC	THC-d3	6.893	37291	84897	0.4393	45.8678



Batch Data Path D:\2017 Data\4-13-17 THC Quant\QuantResults\41317 cann quant.batch.bin

Analysis Time4/15/2017 7:11 AMAnalyst NameISP ToxReport Time4/15/2017 7:13 AMReporter NameISP ToxLast Calib Update4/15/2017 7:11 AMBatch StateProcessed

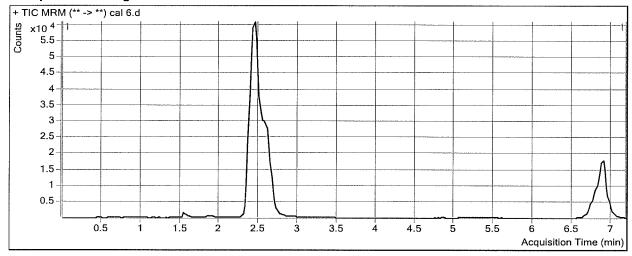
**Analysis Info** 

Acq Time2017-04-14 12:10Data Filecal 6.dSample TypeCalibrationSample Namecal 6

**Dilution** 1 **Acq Method** Quant THC 2017.m

Position P2-F1 Sample Info

Inj Vol -1 Comment AM 27 cannabinoid confirmation



Results						
Compound	ISTD Compound	RT	Response	ISTD Resp	Resp Ratio	<b>Final Conc</b>
THC-OH	THC-OH-d3	2.456	215091	243878	0.8820	96.9602
THC-COOH	THC-COOH-d9	2.606	108577	63355	1.7138	92.4442
THC	THC-d3	6.893	68323	73004	0.9359	98.3802



Batch Data Path D:\2017 Data\4-13-17 THC Quant\QuantResults\41317 cann quant.batch.bin

Analysis Time4/15/2017 7:11 AMAnalyst NameISP ToxReport Time4/15/2017 7:13 AMReporter NameISP ToxLast Calib Update4/15/2017 7:11 AMBatch StateProcessed

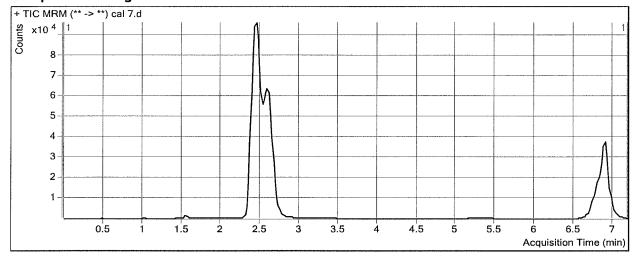
**Analysis Info** 

Acq Time2017-04-14 12:22Data Filecal 7.dSample TypeCalibrationSample Namecal 7

**Dilution** 1 **Acq Method** Quant THC 2017.m

Position P2-G1 Sample Info

Inj Vol -1 Comment AM 27 cannabinoid confirmation



Results						
Compound	ISTD Compound	RT	Response	ISTD Resp	Resp Ratio	Final Conc
THC-OH	THC-OH-d3	2.456	505088	220007	2.2958	252.4308
THC-COOH	THC-COOH-d9	2.606	290627	61153	4.7525	256.7785
THC	THC-d3	6.893	187520	82548	2.2717	239.6265



Batch Data Path D:\2017 Data\4-13-17 THC Quant\QuantResults\41317 cann quant.batch.bin

 Analysis Time
 4/15/2017 7:11 AM
 Analyst Name
 ISP Tox

 Report Time
 4/15/2017 7:13 AM
 Reporter Name
 ISP Tox

 Last Calib Update
 4/15/2017 7:11 AM
 Batch State
 Processed

**Analysis Info** 

Acq Time2017-04-14 12:34Data Fileblank internal std.dSample TypeSampleSample Nameblank internal stdDilution1Acq MethodQuant THC 2017.m

Position Vial 2 Sample Info

Inj Vol -1 Comment AM 27 cannabinoid confirmation

